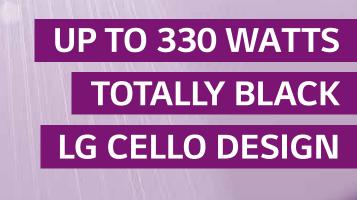
STELLAR PERFORMER, GREAT LOOKER

LG NeON° 2 Black











LG NeON® 2 BLACK – ELEGANT DESIGN. CLEAN ENERGY.

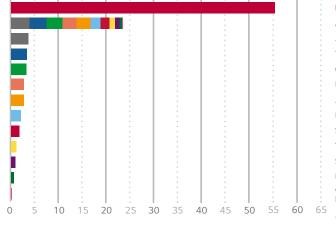
As its name suggests, the monocrystalline LG NeON® 2 Black solar module is completely black. Its discreet design means it can easily be integrated into any house roof. And the new Cello technology delivers a reliable output up to 330 Wp.

LOCAL GUARANTOR. **GLOBAL SECURITY**

LG Solar is part of LG Electronics, a global and financially strong company, with over 50 years of experience.

Good to know: LG Electronics is the warrantor for your solar modules. LG Electronics has been present in Europe with many local subsidiaries for decades.

The Warrantor's 2017 Global Sales in Billions of US Dollars



LG Electronics \$55.4bn All below combined \$23.7bn Jinko Solar* \$3.9hn Trina Solar* \$3.5bn Canadian Solar* \$3.4hn First Solar* \$2.9hn JA Solar* \$2.9bn Hanwha Q Cells* \$2.2bn \$1.9bn Yingli* \$1.2bn \$0.9bn Suntech³ \$0.6bn Winaico/Win Win Precision Tech* \$0.15bn

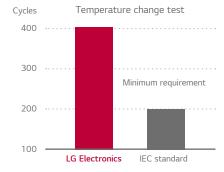
*2017 Annual Financial Statements

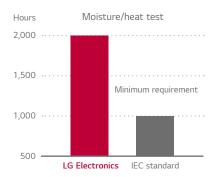
EXCELLENT QUALITY, INDEPENDENTLY TESTED

You can rely on LG. We test our products with double the intensity specified in the IEC standard. This quality is valued by installers across Europe, which is why they have awarded our LG solar modules the "Top Brand PV" stamp of quality for the highest recommendation rates for the fourth time in a row.









UNDERSTATED ELEGANCE FOR BEAUTIFUL ROOFS

The LG NeON® 2 Black solar module featuring a black anodized frame and black back sheet has been designed with improved aesthetics. Thanks to the use of thinner wires, it now looks totally black even from a distance. Its elegant design will fit in easily with the appearance of your home and may increase its value.

POWERFUL DESIGN, GUARANTEED ROBUST (LG STANDARD)*

With reinforced frame design, LG NeON® 2 Black can endure a front load up to 6,000Pa (represents snow height of normal snow of more than 1,8 meters) and a rear load up to 5,400Pa (represents wind speed of up to 93 m/s, compare max. wind speed of Hurricane Katrina 2005 of max. 75 m/s).



^{*} Module fully complies with the new IEC 61215-2: 2016 test procedures which confirmed 5.400 Pa front and 4.000 Pa rear side load. LG made internal tests to confirm 6.000 Pa front and 4.000 Pa rear side load also with new IEC 61215-2: 2016 norms. Further tests are on-going. Unless these tests turn out differently, LG confirms 6.000 Pa / 5.400 Pa **1) 1st year. min. 98%. 2) After 2nd year. max. 0.33% p annual degradation. 3) Min. 90.08% for 25 years.

LG NeON® 2Black

LG330N1K-V5 | LG325N1K-V5 LG320N1K-V5

60 Cells

LG's new module, NeON® 2 Black, adopts CELLO technology. CELLO technology replaces 3 busbars with 12 thin wires to enhance power output and reliability.

NeON® 2 Black demonstrates LG's efforts to increase customer value beyond efficiency. It features enhanced warranty, durability, performance under real environmental conditions, and aesthetic design suitable for roofs.









KFY FFATURES



Enhanced Performance Warranty

LG NeON® 2 Black has an enhanced performance warranty. The annual degradation has fallen from -0.5 %/year to -0.33 %/year.



Better Performance on a Sunny Day

LG NeON® 2 Black now performs better on sunny days thanks to its improved temperature coefficient.



Aesthetic Roof

LG NeON® 2 Black has been designed with aesthetics in mind: thinner wires that appear all black at a distance. The product can increase the value of a property with its modern design.



Double-Sided Cell Structure

The rear of the cell used in LG NeON® 2 Black will contribute to generation, just like the front; the light beam reflected from the rear of the module is reabsorbed to generate a great amount of additional power.

About LG Electronics

[°]2Black

Mechanical Properties

iviechanicat i Toper des		
Cells	6 x 10	
Cell Vendor	LG	
Cell Type	Monocrystalline/N-type	
Cell Dimensions	161.7 x 161.75 mm	
# of Busbar	12 (Multi Wire Busbar)	
Dimensions (L x W x H)	1,686 x 1,016 x 40 mm	
Weight	17.1 kg	
Mechanical Test Load*	6,000Pa (Front)	
Wechanical lest Load :	5,400Pa (Rear)	
Junction Box	IP68 with 3 Bypass Diodes	
Length of Cables	2 x 1,000 mm	
Front cover	Tempered Glass with AR Coating	
Frame	Anodized Aluminum	

^{*}Manufacturer Declaration according to IEC 61215: 2005 (Preliminary)

Certifications and Warranty

Certifications	IEC 61215-1/-1-1/2:2016, IEC 61730-1/2:2016		
	ISO 9001, ISO 14001, ISO 50001		
Salt Mist Corrosion Test	IEC 62701 : 2012 Severity 6		
Ammonia Corrosion Test	IEC 62716 : 2013		
Module Fire Performance	Class C, Fire class 1 (Italy)		
Product Warranty	25 years		
Output Warranty of Pmax (Measurement Tolerance ± 3%)	25 years linear warranty ¹		

 $^{^1}$ 1) 1st year. min. 98 %. 2) After 2nd year. max. 0.33 % p annual degradation. 3) Min. 90.08 % for 25 years.

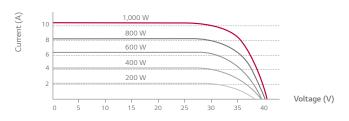
Temperature Coefficients

NOCT	42 ± 3 ℃
Pmpp	-0.36 %/°C
Voc	-0.27 %/°C
Isc	0.03 %/℃

Packaging Configuration

Number of Modules Per Pallet	[EA]	25
Number of Modules Per 40ft HQ Container	[EA]	650
Packaging Box Dimensions (LxWxH)	[mm]	1.750×1.120×1.221
Packaging Box Gross Weight	[kg]	464

Characteristic Curves



Electrical Properties (STC2)

Model		LG330N1K-V5	LG325N1K-V5	LG320N1K-V5
Maximum Power Pmax	[W]	330	325	320
MPP Voltage Vmpp	[V]	34.1	33.7	33.3
MPP Current Impp	[A]	9.69	9.65	9.62
Open Circuit Voltage Voc	[V]	41.0	40.9	40.8
Short Circuit Current Isc	[A]	10.27	10.23	10.19
Module Efficiency	[%]	19.3	19.0	18.7
Operating Temperature	[°C]	-40 ~ +90		
Maximum System Voltage	[V]	1,000		
Maximum Series Fuse Rating	[A]	20		
Power Tolerance	[%]	0~+3		

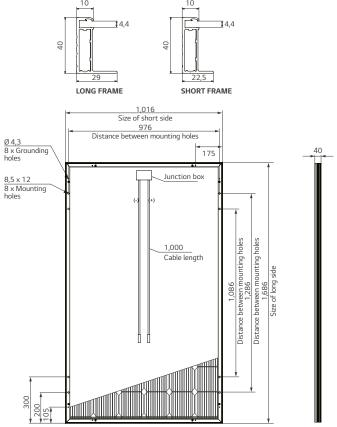
² 1) STC (Standard Test Condition): Irradiance 1,000 W/m², Module Temperature 25 °C, AM 1.5.

Electrical Properties (NMOT)

Electrical Frontiers (Millor)				
Model		LG330N1K-V5	LG325N1K-V5	LG320N1K-V5
Maximum Power Pmax	[W]	247	243	239
MPP Voltage Vmpp	[V]	31.9	31.5	31.2
MPP Current Impp	[A]	7.73	7.69	7.67
Open Circuit Voltage Voc	[V]	38.5	38.4	38.3
Short Circuit Current Isc	[A]	8.26	8.23	8.19

 $^{^4}$ NMOT (Nominal Module Operating Temperature) : Irradiance 800 W/m2, Ambient temperature 20 $^\circ$ C, Wind speed 1 m/s, Spectrum AM 1.5

Dimensions (mm)



The distance between the center of the mounting/grounding holes



LG Electronics Deutschland GmbH EU Solar Business Group Alfred-Herrhausen-Allee 3–5 65760 Eschborn, Germany E-mail: solar-marketing@lge.de

www.lg-solar.com/uk

All details in this data sheet comply with DIN EN 50380. Subject to errors and alterations. Date: 05/2019 Document: DS-N1K-V5-EN-201905

Copyright © 2018 LG Electronics. All rights reserved.



[#]Mechanical Test Loads 5400 Pa / 4000 Pa based on IEC61215-2: 2016 (Test Load = Design Load x Safety Factor (1.5))